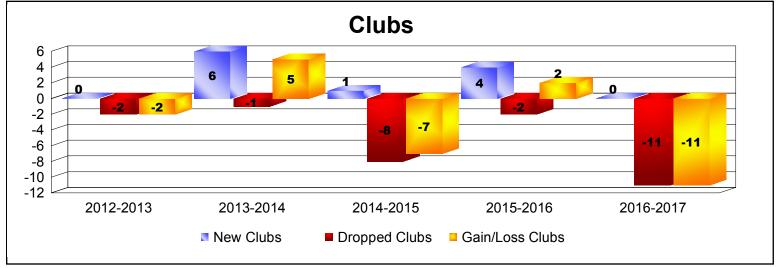
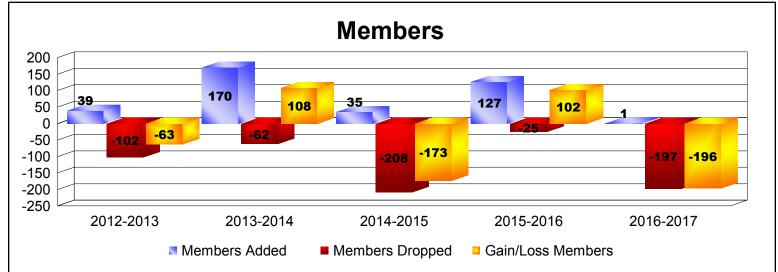
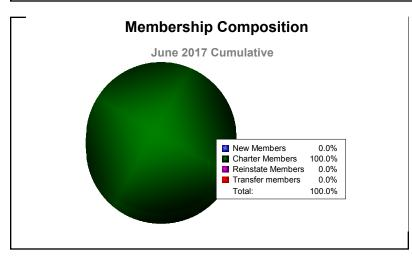
**Disbanded Districts**As of June 2017 Cumulative

Year	New Clubs	Dropped Clubs	Gain/ Loss Clubs	New Members	Charter Members	Reinstate Members	Transfer Members	Total Member Added	Total Members Dropped	Gain/ Loss Members
2012-2013	0	-2	-2	20	0	19	0	39	-102	-63
2013-2014	6	-1	5	38	122	8	2	170	-62	108
2014-2015	1	-8	-7	11	24	0	0	35	-208	-173
2015-2016	4	-2	2	19	92	16	0	127	-25	102
2016-2017	0	-11	-11	0	1	0	0	1	-197	-196
Average	2	-5	-3	18	48	9	0	74	-119	-44









MBR0065 Page 1 of 1 7/21/2017 12:50:24PM